# Model G5 Series Sprinklers

Standard Spray, Flat Concealed Pendent

Available with Gasketed Cover Plate

## Features

• Standard Coverage, Concealed Pendent (K2.8, 4.2, 5.6, & 8.0 [40, 60, 80, & 115 metric])

Reliable

- Flat concealed cover plate available in a variety of finishes.
- Available with Stainless Steel Clad cover plate (see Table I).
- <sup>3</sup>/<sub>4</sub>-inch (19 mm) cover plate adjustment.
- Cover plate available with optional gasket.

# **Product Description**

Model G5 series sprinklers are standard coverage, flat plate concealed sprinklers designed for installation in accordance with NFPA 13 and FM Global Property Loss Prevention Data Sheets. All Model G5 series sprinklers use a fusible-link operating element.

The sprinklers are offered with a standard Model G5 cover plate, a Model G5 cover plate with a quick-response (QR) gasket, or a Model G5 cover plate with a standard-response (SR) gasket. Model G5 sprinklers with a gasketed cover plate are intended for use in dust free environments such as clean rooms.

Model G5 sprinklers must only be used with the Model G5 cover plate listed or approved with the sprinkler. Table A provides a summary of available Model G5 series sprinklers, along with Listing and Approval information for each sprinkler and cover plate combination.



Model G5 Cover Plate



Model G5 Cover Plate with QR Gasket



Model G5 Cover Plate with SR Gasket

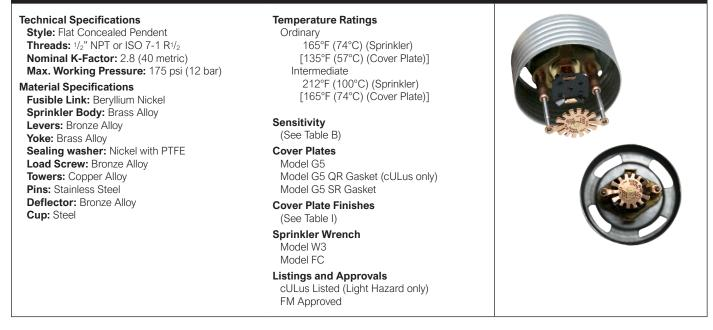
Note: Gasket material is silicone rubber, available in white only.

Model G5 Series Sprinkler Summary				Table A									
Sprinkler Model	K-Factor gpm/psi <sup>1/2</sup> (L/min/bar <sup>1/2</sup> )	Cover Plate Model	Listings and Approvals	Sensitivity	Max. Working Pressure psi (bar)	Sprinkler Identification Number (SIN)							
		G5	cULus	QR		RA3411							
G5-28	2.8	93	FM	SR	175 (12)								
GJ-20	(40)	G5 QR Gasket	cULus	QR	115 (12)	RA3411							
		G5 SR Gasket	cULus, FM	SR									
	4.0	G5	- cULus	QR	175 (12)	RA3413							
G5-42	4.2 (60)	G5 QR Gasket		QR									
	(00)	G5 SR Gasket	cULus	SR									
			cULus	QR	250 (17)								
	5.6	G5	FM, LPCB, VdS, CE, UKCA	SR	175 (12)	-							
G5-56	(80)								G5 QR Gasket	cULus	QR	250 (17)	RA3415
										cULus	SR	250 (17)	
		G5 SR Gasket	FM	SR	175 (12)								
	F 0	G5											
G5-56 300	5.6 (80)	G5 QR Gasket	- cULus	QR	300 (21)	RA4014							
	(00)	G5 SR Gasket	cULus	SR									
G5-80	0.0	G5		QR	175 (12)	RA3412							
	8.0	G5 QR Gasket	- cULus										
	(115) -	G5 SR Gasket	cULus	SR									
	8.0	G5		SR	175 (12)	RA3417							
G5-80F	(115)	G5 SR Gasket	FM										

#### Model G5-28 Standard Coverage, Concealed Pendent Sprinkler

#### **SIN RA3411**

Figure 1



#### Model G5-28 Sprinkler Components and Dimensions

2-5/16" (58 mm) Dia. Threads Body Cup Ceiling Tower Fusible Link 3/4" (19 mm) Max. 3/16" (5 mm) Deflector (retracted) Cover Plate Adjustment Pin (extended) Deflector (extended) (TILITI 3-5/16" (84 mm) Dia. -Model G4/G5 Cover Plate Ceiling

Model G5-28 Sprinkler Sensitivity				
Listing or Approval Agency				
cULus	FM			
QR	SR			
QR				
	<b>cULus</b> QR			

QR: Quick-response

SR: Standard-response

G5 SR Gasket



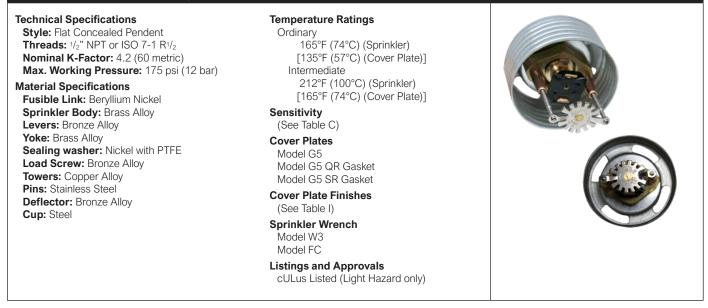
SR

Table B

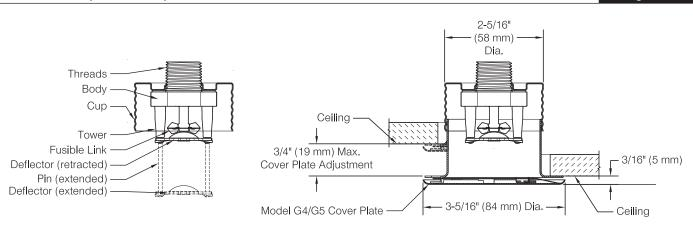
SR

#### Model G5-42 Standard Coverage, Concealed Pendent Sprinkler

Figure 2



#### Model G5-42 Sprinkler Components and Dimensions



Model G5-42 Sensitivity		Table C
Occurre Director Mandal	Listing or Approval Agency	
Cover Plate Model	cULus	
G5	QR	
G5 QR Gasket	QR	
G5 SR Gasket	SR	

QR: Quick-response

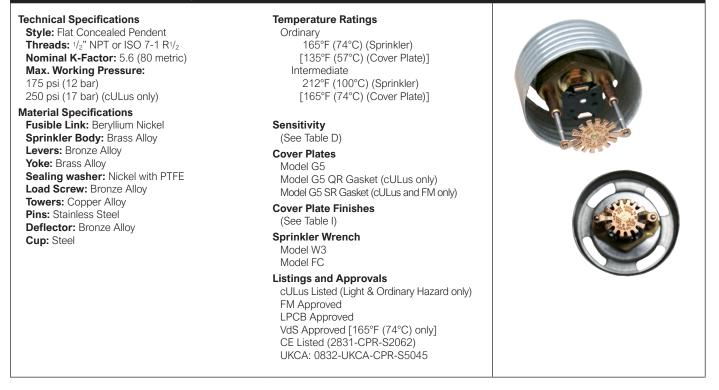
SR: Standard-response



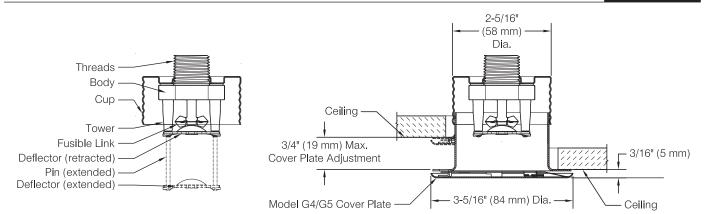
#### Model G5-56 Standard Coverage, Concealed Pendent Sprinkler

#### **SIN RA3415**

Figure 3



#### Model G5-56 Sprinkler Components and Dimensions



#### Model G5-56 Sensitivity

ineact ee ee conclainty			
		Listing or Approval Agency	
Cover Plate Model	cULus	FM	LPCB, VdS, CE, UKCA
G5	QR	SR	SR
G5 QR Gasket	QR		
G5 SR Gasket	SR	SR	

QR: Quick-response

SR: Standard-response

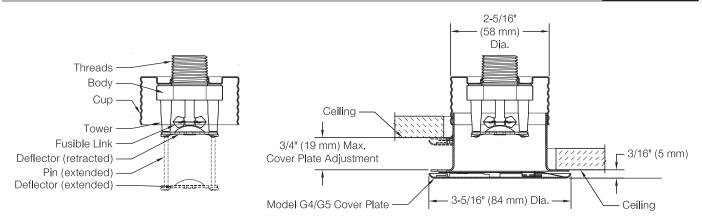


Table D

#### **SIN RA4014** Model G5-56 300 Standard Coverage, Concealed Pendent Sprinkler **Technical Specifications Temperature Ratings** Style: Flat Concealed Pendent Ordinary Threads: 1/2" NPT or ISO 7-1 R1/2 165°F (74°C) (Sprinkler) Nominal K-Factor: 5.6 (80 metric) [135°F (57°C) (Cover Plate)] Max. Working Pressure: 300 psi (21 bar) Intermediate 212°F (100°C) (Sprinkler) Material Specifications [165°F (74°C) (Cover Plate)] Fusible Link: Beryllium Nickel Sprinkler Body: Brass Alloy Sensitivity Levers: Bronze Alloy Yoke: Brass Alloy (See Table E) Sealing washer: Nickel with PTFE **Cover Plates** Load Screw: Bronze Alloy Model G5 Towers: Copper Alloy Model G5 QR Gasket Pins: Stainless Steel Model G5 SR Gasket Deflector: Bronze Alloy **Cover Plate Finishes** Cup: Steel (See Table I) Sprinkler Wrench Model W3 Model FC Listings and Approvals cULus Listed (Light & Ordinary Hazard only)

#### Model G5-56 300 Sprinkler Components and Dimensions

Figure 4



Nodel G5-56 300 Sensitivity		Table E
	Listing or Approval Agency	
Cover Plate Model	cULus	
G5	QR	
G5 QR Gasket	QR	
G5 SR Gasket	SR	

QR: Quick-response

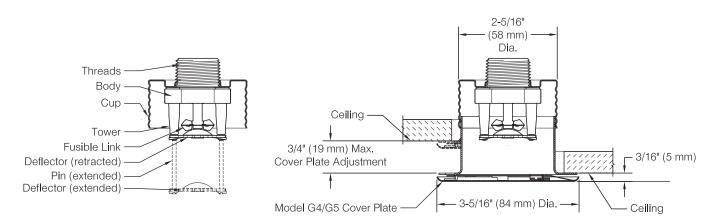
SR: Standard-response

<u>Reliable</u>

### Model G5-80 Standard Coverage, Concealed Pendent Sprinkler

#### **Technical Specifications Temperature Ratings** Style: Flat Concealed Pendent Ordinary Threads: 3/4" NPT or ISO 7-1 R3/4 165°F (74°C) (Sprinkler) Nominal K-Factor: 8.0 (115 metric) [135°F (57°C) (Cover Plate)] Max. Working Pressure: 175 psi (12 bar) Intermediate 212°F (100°C) (Sprinkler) Material Specifications [165°F (74°C) (Cover Plate)] Fusible Link: Beryllium Nickel Sprinkler Body: Brass Alloy Levers: Bronze Alloy Sensitivity Yoke: Brass Alloy (See Table F) Sealing washer: Nickel with PTFE **Cover Plates** Load Screw: Bronze Alloy Model G5 Towers: Copper Alloy Model G5 QR Gasket Pins: Stainless Steel Model G5 SR Gasket Deflector: Bronze Alloy **Cover Plate Finishes** Cup: Steel (See Table I) Sprinkler Wrench Model W3 Model FC Listings and Approvals cULus Listed (Light & Ordinary Hazard only)

#### Model G5-80 Sprinkler Components and Dimensions



Model G5-80 Sensitivity	Table F
	Listing or Approval Agency
Cover Plate Model	cULus
G5	QR
G5 QR Gasket	QR
G5 SR Gasket	SR

QR: Quick-response

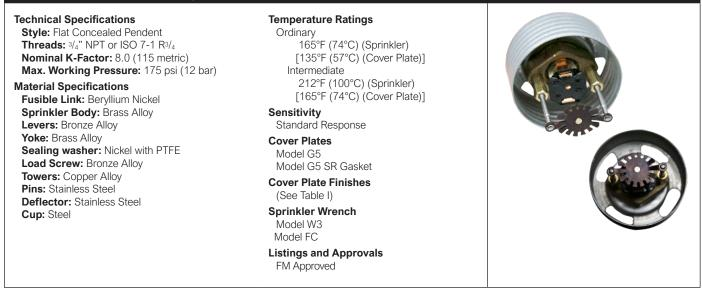
SR: Standard-response



**SIN RA3412** 

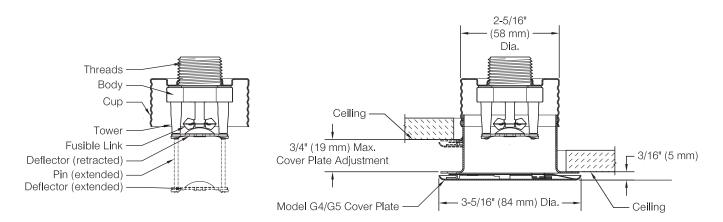
Figure 5

#### Model G5-80F Standard Coverage, Concealed Pendent Sprinkler



#### Model G5-80F Sprinkler Components and Dimensions





Model G5-80F Sensitivity	Та	ble G
	Listing or Approval Agency	
Cover Plate Model	FM	
G5	SR	
G5SR Gasket	SR	

SR: Standard-response





#### Installation Dimensions and Cover Plate Information

#### Table H Min. to Max. Min. to Max. Recommended Dropped **Cover Plate Cover Plate Cover Plate Face of Fitting** Hole Diameter in Deflector Temperature **Cover Plate Diameter** Adjustment to Ceilina Distance Rating Ceiling<sup>(1)</sup> Model Inch Inch Inch below Ceiling °F (mm)(mm)Inch (mm)Inch (°C) (mm) (mm)3-5/16 G5 (84) 135°F(3) (57°C) 3-11/16 G5 QR Gasket<sup>(2)</sup> 2-5/8 3/4 1-1/2 to 2-1/4 1/4 to 1 (94) or (67)(19)(38 to 57) (6 to 25) 165°F(4) 4 G5 SR Gasket<sup>(2)</sup> (101 mm) (74°C)

Notes:

- 1. Face of fitting to ceiling dimensions are based on nominal thread make up. Verify dimensions based on fitting and thread sealing method prior to installation. A 1/2" x 1/2" brass nipple extension (Reliable P/N 6999991900) is available to assist with replacement of Reliable Model G4A sprinklers.
- Model G5 QR Gasket and Model G5 SR Gasket cover plates are sold as assembled units including both the cover plate and gasket. Model 2. G5\_QR Gasket and Model G5\_SR Gasket cover plates and gaskets are not interchangeable.
- For use with 165°F (74°C) temperature rated sprinklers where the Maximum Ceiling Temperature does not exceed 100°F (38°C). 3.
- 4. For use with 212°F (100°C) temperature rated sprinklers where the Maximum Ceiling Temperature does not exceed 150°F (66°C).

Cover Plate Finishes(1)(2	) Table I	
Standard Finishes	Special Application Finishes	
White Paint	Off-White Paint	
Chrome <sup>(4)</sup>	Black Paint	
	Custom Color Paint (Specify) <sup>(3)</sup>	
	Raw Brass (Lacquered)	
	Bright Brass <sup>(4)</sup>	
	Finished Bronze <sup>(4)</sup>	
	Satin Chrome <sup>(4)</sup>	
	Stainless Steel Clad <sup>(5)</sup>	
	Custom Printed	

#### Notes:

- 1. Paint or any other coating applied over the factory finish will void all approvals and warranties.
- 2. Cover plates do not carry corrosion resistant listings or approvals.
- 3 Custom color paint is semi-gloss unless specified otherwise.
- 4 Not listed for use with QR sealing gasket.
- 5. Stainless steel clad cover plates are Type 316 Stainless Steel on the finished side and C102 Copper Alloy on the back side.

# Application

Model G5 series sprinklers are standard coverage, flat plate concealed pendent sprinklers. The sprinklers are intended for use in accordance with NFPA 13 and FM Global Property Loss Prevention Data Sheets, as well as the requirements of the applicable approval agencies.

Model G5 series sprinklers are available as either Quick-response (QR) or Standard-response (SR) depending on the approval agency and cover plate selected.

Model G5 series sprinklers use Model G5 flat cover plates. Model G5 QR Gasket and G5 SR Gasket cover plates are available to limit air and dust movement through the ceiling.

# Listing & Approval Agencies

Individual Model G5 series sprinkler may be listed or approved by the following agencies:

- Underwriters Laboratories, Inc. and UL Canada (cULus) Listing Category: Sprinklers, Automatic and Open Guide Number: VNIV
- FM Approvals (FM)
- Loss Prevention Certification Board (LPCB) •
- VdS Schadenverhütung GmbH (VdS) •
- EC-Certificate of Conformity 0832-CPD-2062 (CE)
- UKCA EN12259-1: 1999 +A3:2006

See Table A and the individual sprinkler data sheets in this Bulletin for listings and approvals applicable to each sprinkler.

# Installation

Model G5 series sprinklers are intended to be installed in accordance with NFPA 13, FM Global Property Loss Prevention Data Sheets, and the requirements of applicable authorities having jurisdiction. Model G5 series sprinklers must not be installed in ceilings with positive pressure in the space above. Ensure that the 4 slots in the cup are open and unobstructed following installation.

Model G5 series sprinklers are shipped with a wrench-able protective cap that should remain on the sprinkler until the sprinkler system is placed in service following construction.

Model G5 series sprinklers can be installed without removing the wrench-able protective cap using the Model W3 wrench. Alternatively, Model G5 series sprinklers can be installed using the Model FC wrench by temporarily removing the protective cap during installation of the sprinkler. The use of any other wrench to installed Model G5 series sprinklers is not permitted and may damage the sprinkler.





Fully insert the Model W3 wrench over the cap until it reaches the bottom of the cup, or the Model FC wrench over the sprinkler until the wrench engages the body. Do not wrench any other part of the sprinkler/cup assembly. The Model W3 and FC wrenches are designed to be turned with a standard 1/2" square drive. Tighten the sprinkler into the fitting after applying a PTFE based thread sealant to the sprinkler's threads. Recommended installation torque is specified in Table J.

Installation Torque		Table J		
Sprinkler Threads	R	Recommended Installation Torque (min. – max.)		
		ft.lb	N∙m	
1/2" NPT or ISO7-1R1/2		8-18	11-24	
<sup>3</sup> / <sub>4</sub> " NPT or ISO7-1R <sup>3</sup> / <sub>4</sub>		14-20	19-27	

Do not exceed the maximum recommended torque. Exceeding the maximum recommended torque may cause leakage or impairment of the sprinkler. Use care when inserting or removing the wrench from the sprinkler to avoid damage to the sprinkler.

Install the cover plate by hand, pushing and then turning the cover in the clockwise direction until it is tight against the ceiling. For Model G5 QR Gasket and Model G5 SR Gasket cover plates, the gasket should be attached to the flange of the cover plate skirt only. Do not glue the gasket in place or allow the gasket to overlap both the cover plate and the flange of the skirt.

# Maintenance

Reliable Model G5 series sprinkler should be inspected and the sprinkler system maintained in accordance with NFPA 25, as well as the requirements of any Authorities Having Jurisdiction.

Prior to installation, sprinklers should remain in the original cartons and packaging until used. This will minimize the potential for damage to sprinklers that could cause improper operation or nonoperation.

Do not clean sprinklers with soap and water, ammonia liquid or any other cleaning fluids. Remove dust by gentle vacuuming without touching the sprinkler. Replace any sprinkler or cover plate which has been painted (other than factory applied). Properly installed Model G5 cover plates will have an air gap that is required for proper operation, do not seal the gap or paint the cover plates. Model G5 series sprinklers have holes in the cup that must remain unobstructed.

Replace any sprinkler which has been damaged. A stock of spare sprinklers should be maintained to allow quick re-placement of damaged or operated sprinklers. Failure to properly maintain sprinklers may result in inadvertent operation or non-operation during a fire event.

# Guarantee

For the Reliable Automatic Sprinkler Co., Inc. guarantee, terms, and conditions, visit www.reliablesprinkler.com.

# Patents

Model G5 series sprinklers may be covered by one or more of the following patents:

U.S. Patent 6,554,077, U.S. Patent 7,275,603, U.S. Patent 8,776,903, U.S. Patent 9,248,327

# **Ordering Information**

Specify the following when ordering.

### Sprinkler

- Model [G5-28] [G5-42] [G5-56] [G5-56 300] [G5-80] [G5-80F]
- Temperature Rating [165°F (74°C)] [212°F (100°C)]
- Threads [NPT or ISO 7-1]

### Cover Plate

- Model [G5, G5 QR Gasket, G5 SR Gasket]
- Finish (See Table I)

### Sprinkler Wrench

- Model W3
- Model FC

